

# TracDat Version 4 User Reference Guide

# **Assessment Unit Complete Tabs**

This reference guide is intended for TracDat users with permissions at the Assessment Unit level. The Assessment Unit level varies by school, but normally includes any academic or administrative departments within an Institution that measure outcomes, objectives, or strategic goals. This guide will present all of the major heading tabs and their basic functions as well as the functionality and typical usage of some of the more common tabs and subheadings that you will encounter within TracDat. Here you will also find some suggested tips to remember and use while in the multiple editing modes.

At the Assessment Unit level there are a maximum of eight heading tabs, each representing a different functional area of the software. These standard tabs include: Home, Assessment Unit, Assessment Plan, Course Assessment Plan, Observations, Data Tools, Reports, and Documents. The subheadings that appear under each tab may vary by Assessment Unit and your Institution's desired utilization of TracDat.

The information in this reference guide is organized according to the stock tabs and subheadings that originally come with TracDat. Please be aware that your experience with TracDat may look slightly different than the screenshots below due to the software's dynamic labeling feature and your specific institution's configuration of different tabs and features.

# Tab 1: Home

Home | Assessment Unit | Assessment Plan | Course Assessment Plan | Observations | Data Tools | Reports | Documents |
Summary | Calendar | Profile

# **Home Features:**

- **★** Summary
  - View your personal Assignments
  - View Overdue Unit Assignments
  - Brief description of Assessment Unit Goals, Objectives, and Observations
- 🖈 Calendar
  - Monthly view of Unit Assignments
  - Create/view Reminder Entries for assessment purposes
- 🖈 Profile
  - Add/change your Email Address

#### **To Add/Change Your Email Address:**

Select *Home* Tab > Select *Profile* Subheading > Add/Change Email Address > Select *Save Changes* button



• Change your Password

# To Change Your Password:

Select *Home* Tab > Select *Profile* Subheading > Select *Change Password* button > Enter Current and New Passwords > Select *Save Changes* button

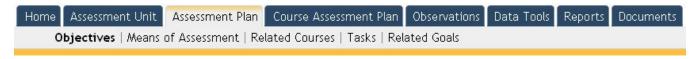
## Tab 2: Assessment Unit



#### **Assessment Unit Features:**

- **★** General
  - Overview/Description of Assessment Unit
  - Custom fields are often added to this subheading that describe the Assessment Unit's Mission, Vision, Assessment Plan Review Process, etc.
- **★** Goals
  - View/Add Assessment Unit level goals
  - Link Assessment Unit goals to selected Reporting Unit goals and Institution goals
- **★** Personnel
  - View personnel who have access to the Assessment Unit
  - Add/Remove personnel access to Assessment Unit
- **★** Courses
  - View courses listed within the Assessment Unit
  - Editing a listed course allows you to relate a document (e.g. syllabus) to that specific course

#### **Tab 3: Assessment Plan**



#### **Assessment Plan Features:**

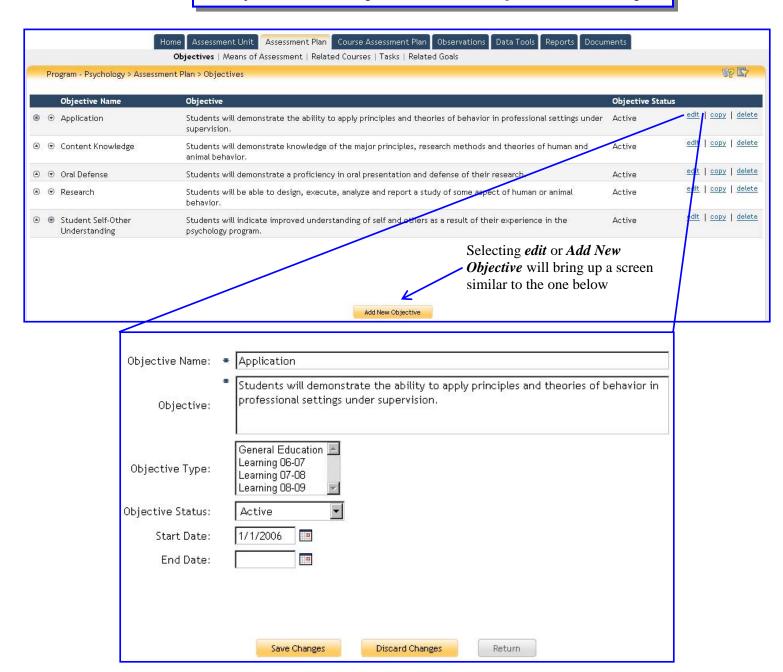


# **★** Objectives

• View/Add/Edit Objectives for Assessment Unit

# To Add/Modify an Objective:

[Select the desired Assessment Unit from the top drop down menu >] Select Assessment Plan Tab > Select Objectives Subheading > Select Add New Objective or Select Edit, Copy, or Delete next to a current Objective > Make changes > Select Save Changes button after editing



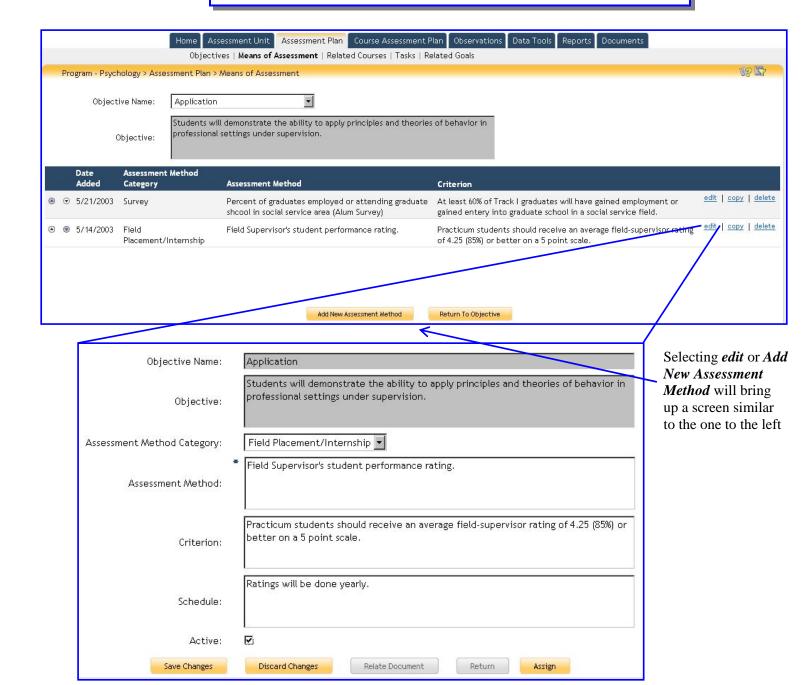


# ★ Means of Assessment

• View/Add/Edit Assessment Methods related to each Objective of the Assessment Unit

# To Add/Modify an Assessment Method:

[Select the desired Assessment Unit from the top drop down menu >] Select Assessment Plan Tab > Select Means of Assessment Subheading > Select Add New Objective or Select Edit, Copy, or Delete next to a current Objective > Make changes > Select Save Changes button after editing





#### Related Courses

• Relate Courses to selected Objectives

#### To Relate Courses to an Objective:

[Select the desired Assessment Unit from the top drop down menu >] Select Assessment Plan Tab > Select Related Courses Subheading > Select the desired Objective Name from the drop down > Check the box next to each Course that relates to the Objective (you can select/deselect all by toggling the topmost check box – next to the name of the

Data Tools Assessment Unit Assessment Plan Course Assessment Plan Observations Reports Documents Objectives | Means of Assessment | Related Courses | Tasks | Related Goals ssment Plan > Related Courses Objective Name: Research Students will be able to design, execute, analyze and report a study of some aspect of human or animal behavior. Objective: Course Number Course Name Program - Psychology 101-01 General Psychology Addictions and Recoveries П 126 188, 288, 388, 488 Special Topics П Careers and Graduate School Prep in Psych 201 205 Business and Industrial Psychology П 209 Behavior Modification П ☑ 211 Psychological Experimentation Advanced Experimental Psychology 506 215 220 Introduction to Human Services 506 Introduction to Statistics for Social Sciences V 225 Save Changes Discard Changes Return To Objective

Assessment Unit) > Select Save Changes button

# **★** Tasks

• View/Add/Edit Tasks for Assessment Unit

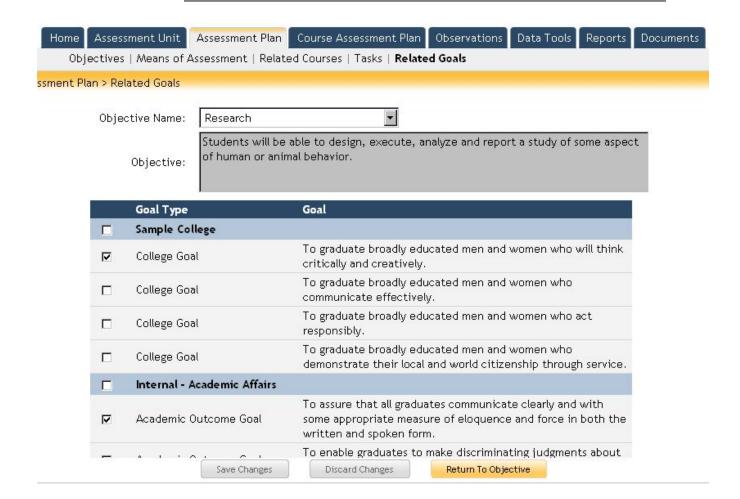


#### Related Goals

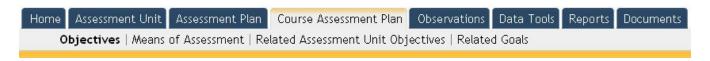
• Relate Reporting Unit goals and Institution goals to selected Objectives

#### To Relate Goals to an Objective:

[Select the desired Assessment Unit from the top drop down menu >] Select Assessment Plan Tab > Select Related Goals Subheading > Select the desired Objective Name from the drop down > Check the box next to each Goal that relates to the Objective (you can select/deselect all by toggling the topmost check box of each section – next to the name of the Reporting Unit/Institution) > Select Save Changes button



**Tab 4: Course Assessment Plan** 



# **Course Assessment Plan Features:**



# **★** Objectives

• View/Add/Edit Objectives for specific Courses

#### To Add/Modify a Course Objective:

[Select the desired Assessment Unit from the top drop down menu >] Select *Course Assessment Plan* Tab > Select *Objectives* Subheading > Select the desired *Course* from the drop-down menu > Select *Add New Objective* or Select *Edit, Copy, or Delete* next to a current Objective > Make changes > Select *Save Changes* button after editing

# ★ Means of Assessment

• View/Add/Edit Assessment Methods related to each Course of the Assessment Unit

# To Add/Modify a Course Assessment Method:

[Select the desired Assessment Unit from the top drop down menu >]
Select Course Assessment Plan Tab > Select Means of Assessment
Subheading > Select the desired Course from the drop-down menu >
Select the desired Course Objective from the drop-down menu > Select
Add New Objective or Select Edit, Copy, or Delete next to a current
Objective > Make changes > Select Save Changes button after editing

# ★ Related Assessment Unit Objectives

• Relate Assessment Unit objectives to selected Course Objectives

# To Relate Assessment Unit Objectives to a Course Objective:

[Select the desired Assessment Unit from the top drop down menu >] Select Course Assessment Plan Tab > Select Related Assessment Unit Objectives Subheading > Select the desired Course from the drop-down menu > Select the desired Course Objective Name from the drop-down menu > Check the box next to each Assessment Unit Objective that relates to the Course Objective (you can select/deselect all by toggling the topmost check box of each section – next to the name of the respective Unit) > Select Save Changes button

#### ★ Related Goals

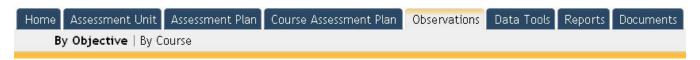
 Relate Assessment Unit goals, Reporting Unit goals, and Institution goals to selected Course Objectives

#### To Relate Goals to a Course Objective:

[Select the desired Assessment Unit from the top drop down menu >] Select *Course Assessment Plan* Tab > Select *Related Goals* Subheading > Select the desired *Course* from the drop-down menu > Select the desired *Course Objective Name* from the drop-down menu > *Check the box next to each Unit Goal* that relates to the Course Objective (you can select/deselect all by toggling the topmost check box of each section – next to the name of the respective Unit) > Select *Save Changes* button



**Tab 5: Observations** 

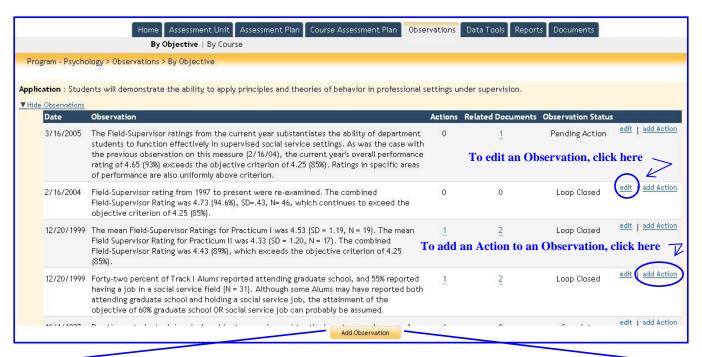


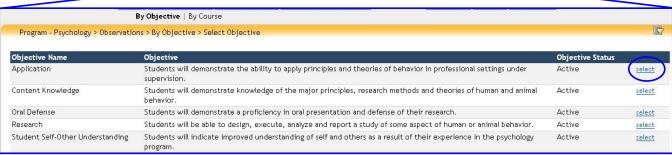
#### **Observations Features:**

- **★** By Objective
  - Displays Observations by Assessment Unit Objective
  - View/Add/Edit these Observations as well as any Actions and Related Documents linked to the Observation

# To Add a new Observation to an Assessment Unit Objective:

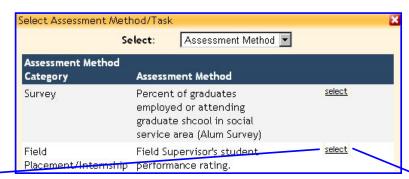
[Select the desired Assessment Unit from the top drop down menu >] Select *Observations* Tab > Select *By Objective* Subheading > Select *Add New Observation* at bottom > Select the *Objective* to which the Observation ties > Select the *Assessment Method* to which the Observation ties > Add *Observation data* and *required fields* > Select *Save Changes* button after editing

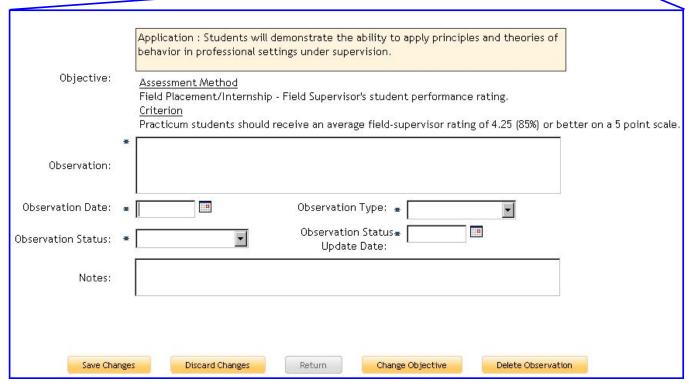






Selecting an Objective (previous page) will bring up the Select Assessment Method window





#### ★ By Course

- Displays Observations by Courses and Course Objectives
- View/Add/Edit these Observations as well as any Actions and Related Documents linked to the Observation

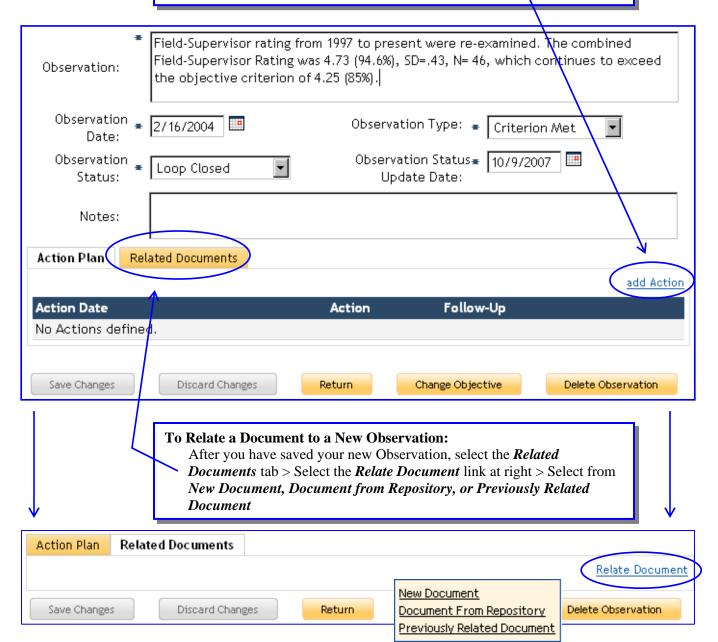
# To Add a new Observation to a Course Objective:

[Select the desired Assessment Unit from the top drop down menu >] Select *Observations* Tab > Select *By Course* Subheading > Select the desired *Course* from the drop-down menu > Select *Add New Observation* > Select the *Course Objective* to which the Observation ties> Select the *Course Assessment Method* to which the Observation ties > Add *Observation data* and *required fields* > Select *Save Changes* button after editing



#### To Add an Action to a New Observation:

After you have saved your new Observation, select *add Action* > Select *Save Changes* button after editing



#### Relating a Document to a New Observation:

- Choose *New Document* if you have not uploaded the document into TracDat yet.
- Choose *Document from Repository* if the document has been uploaded into a folder in the Document Repository already
- Choose *Previously Related Document* if the document is already related to another Observation



# **Tab 6: Data Tools**



## **Data Tools Features:**

- **★** Measures
  - Create basic data collection checklists for standardized and user-friendly purposes
- **★** Groups
  - Create groups to send the data collection checklists
- **★** Questionnaires
  - Create basic questionnaires for standardized and user-friendly purposes

# Tab 7: Reports



# **Reports Features:**

- ★ Reports List
  - Reports can be executed in either HTML or PDF
    - For best results, use HTML for viewing and PDF for Printing reports
  - Report data is related to the Assessment Unit that is selected from the top drop-down menu

Report	Description	
Assessment Impact by Course Objectives	This report displays each course assessment plan along with the assessment results and action plans. This report is useful for presenting the impact of doing assessment on a particular course.	run
Assessment Impact by Goals	This report displays each of the selected unit's goals along with the assessment unit's plan and results that support the goals. This report is useful for showing alignment between the goals and assessment units plan and assessment results.	run
Assessment Impact by Unit Objectives	This report shows each assessment unit's assessment plan along with the results and action plans. This report is useful for showing the impact doing assessment has had on an assessment unit.	run
Assessment Plan	This report shows each assessment unit's assessment plan. It does not show the results of each assessment. This report is useful for showing each unit's assessment plan.	run
Assessment Report	This report shows how each assessment unit is supporting the goals of the institution or reporting unit. This report is presented in a five column model. This was previously called Institution Assessment in version 3 of TracDat.	run
Course Assessment Impact by Goals	This report displays each of the selected unit's goals along with the assessment unit's course plan and results that support the goals. This report is useful for showing alignment between the goals and unit's course plan and assessment results.	run
Course Assessment Impact by Unit Objectives	This report displays each of the selected unit's objectives along with the assessment unit's course plan and results that support the unit objectives. This report is useful for showing alignment between the units objectives and unit's course plan and assessment results.	run
Course Assessment Plan	This report shows each course's assessment plan. It does not show the results of each assessment. This report is useful for showing how a particular course is being assessed.	run
Course List by Unit	This report shows the courses per unit.	run
Course Related to Goals	This report lists all the courses identified for a particular assessment unit which support the goals of the selected unit. This report is useful to	run



**Tab 8: Documents** 



#### **Documents Features:**

- **★** Document Repository
  - View/Add/Edit/Share folders within the Assessment Unit
  - Upload files to be related to Assessment Plans and Observations
  - Ability to share documents across Assessment Units, Reporting Units, and the Institution
  - General depository for any assessment documents



- ★ Related Documents
  - View where current documents are related to Courses, Means of Assessment, and Observations